
QST30-G4



> Specification sheet



Our energy working for you.™

Description

The QST30 Quantum series utilizes sophisticated electronics and premium engineering to provide outstanding performance levels from its compact 30 liter, V12 configuration.

In fact, the QST30-Series delivers more power and torque in a smaller package than any other diesel engine on the market.



This engine has been built to comply with CE certification.



This engine has been designed in facilities certified to ISO9001 and manufactured in facilities certified to ISO9001 or ISO9002.

Features

Quantum electronic fuel systems and controls provide superior performance, efficiency and diagnostics. The electronic fuel pumps deliver up to 1100 bar injection pressure and eliminate mechanical linkage adjustments. Electronic control module with PGI (Power Generation Interface) provides full authority electronic control over fuel management, G-drive features, protection and diagnostics.

CTT (Cummins Turbo Technologies) HX82 turbo charging utilises exhaust energy with greater efficiency for improved emissions and fuel consumption.

 ${\color{red}\textbf{Cast Iron Pistons}} - {\color{blue}\textbf{High strength design delivers superior}} \\ {\color{blue}\textbf{durability}}. \\$

Coolpac Integrated Design - Products are supplied complete with cooling package and air cleaner kit for a complete power package. Each component has been specifically developed and rigorously tested for G-Drive products, ensuring high performance, durability and reliability.

Service and Support - G-Drive products are backed by an uncompromising level of technical support and after sales service, delivered through a world class service network.

1500 rpm (50 Hz Ratings)

Gross Engine Output			Net	Engine Out	put	Typical Generator Set Output					
Standby	Prime	Base	Standby	Prime	Base Standby (ESP)		Prime (PRP)		Base (COP)		
kWm/BHP				kWm/BHP		kWe	kVA	kWe	kVA	kWe	kVA
970/1300	880/1180	683/915	943/1264	853/1143	656/879	880	1100	800	1000	683	791

1800 rpm (60 Hz Ratings)

Gross Engine Output			Net	Engine Out	put	Typical Generator Set Output					
Standby	Prime	Base	Standby	Prime	Base	Base Standby (ESP)		Prime (PRP)		Base (COP)	
	kWm/BHP			kWm/BHP		kWe	kVA	kWe	kVA	kWe	kVA
1112/1490	1007/1350	832/1115	1070/1434	965/1294	790/1059	1012	1265	920	1150	752	940

Our energy working for you.™



General Engine Data

Туре	4 cycle, in line, Turbocharged ,Air Cooled			
Bore mm	140.0			
Stroke mm	165.1			
Displacement Litre	30.5			
Cylinder Block	Cast iron, 50°V 12 cylinder			
Battery Charging Alternator	35A			
Starting Voltage	24V			
Fuel System	Direct injection			
Fuel Filter	Spin on fuel filters with water separator			
Lube Oil Filter Type(s)	Spin on full flow filter			
Lube Oil Capacity (I)	154			
Flywheel Dimensions	SAE 0			

CoolPac Performance Data

Cooling System Design	Air to Air Charge Cooled				
Coolant Ratio	50% ethylene glycol; 50% water				
Total Coolant Capacity (I)	192				
Limiting Ambient Temp. (°C)**	52 (50Hz)	52.3 (60Hz)			
Fan Power (kWm)	27 (50Hz)	42 (60Hz)			
Cooling System Air Flow (m³/s)**	12.6 (50Hz) 17.07 (60Hz)				
Air Cleaner Type	"Normal Duty" dry replaceable element with restriction indicator				

** @ 13 mm H₂0

Ratings Definitions

Emergency Standby Power (ESP):

Applicable for supplying power to varying electrical load for the duration of power interruption of a reliable utility source. Emergency Standby Power (ESP) is in accordance with ISO 8528. Fuel Stop power in accordance with ISO 3046, AS 2789, DIN 6271 and BS 5514.

Limited-Time Running Power (LTP):

Applicable for supplying power to a constant electrical load for limited hours. Limited-Time Running Power (LTP) is in accordance with ISO 8528.

Prime Power (PRP):

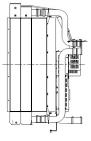
Applicable for supplying power to varying electrical load for unlimited hours. Prime Power (PRP) is in accordance with ISO 8528. Ten percent overload capability is available in accordance with ISO 3046, AS 2789, DIN 6271 and BS 5514.

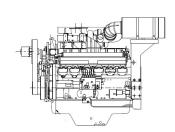
Base Load (Continuous) Power (COP):

Applicable for supplying power continuously to a constant electrical load for unlimited hours. Continuous Power (COP) in accordance with ISO 8528, ISO 3046, AS 2789, DIN6271 and BS 5514.

CoolPac Weight & Dimensions

Length	Width	Height	Weight (dry)
mm	mm	mm	kg
3008	1429	2275	3662





Fuel Consumption 1500 rpm (50 Hz)

%	kWm	BHP	L/ph	US gal/ph				
Standby Power								
100	970	1300	224	59.1				
Prime Pow	Prime Power							
100	880	1180	202	53.2				
75	660	885	151	39.8				
50	440	590	102	26.9				
25	220	295	54	14.2				
Continuous Power								
100	683	915	156	41.1				

Fuel Consumption 1800 rpm (60 Hz)

%	kWm	BHP	L/ph	US gal/ph				
Standby Power								
100	1112	1490	267	70.5				
Prime Powe	Prime Power							
100	1007	1350	240	63.3				
75	756	1013	177	46.7				
50	504	675	119	31.5				
25	252	338	66	17.4				
Continuous Power								
100	832	1115	194	51.4				

Cummins G-Drive Engines

Asia Pacific 10 Toh Guan Road #07-01 TT International Tradepark Singapore 608838 Phone 65 6417 2388 Fax 65 6417 2399 Europe, CIS, Middle East and Africa Manston Park Columbus Ave Manston Ramsgate Kent CT12 5BF. UK Phone 44 1843 255000 Fax 44 1843 255902 Latin America Rua Jati, 310, Cumbica Guarulhos, SP 07180-900 Brazil Phone 55 11 2186 4552

Fax 55 11 2186 4729

Mexico Cummins S. de R.L. de C.V. Eje 122 No. 200 Zona Industrial San Luis Potosí, S.L.P. 78090 Mexico Phone 52 444 870 6700

Fax 52 444 870 6811

North America 1400 73rd Avenue N.E. Minneapolis, MN 55432 USA Phone 1 763 574 5000 USA Toll-free 1 877 769 7669 Fax 1 763 574 5298

Our energy working for you.™

